

260 SERIES

K = DPST on/mom-off

FEATURES

- Designed to meet or exceed IP66
- Choice of colors, markings, and illumination
- Crisp detent action

MOUNTING

MATERIAL	Х	Y
.75 - 1.25	36.6+0.2	21.2-0.0
1.25 - 2.0	36.8+0.2	21.2-0.0
2.0 - 3.0	37.0+0.2	21.2-0.0

NOTE: CUTOUT SIZE for REFERENCE ONLY! Size can vary depending on thickness of material used.

No hardware or tools needed, self locks into proper panel cutout .835" (21.2 mm) x 1.441 to 1.457" (36.6 to 37.0 mm).

Acceptable panel thickness range is from .030" (.75 mm) to .118" (3.00 mm).

CAUTION! Burr direction must be away from the direction of insertion.

TERMINATION

Standard is solderless .250" (6.35 mm) wide x .032" (.81 mm) thick.

Solder terminals are also available.

AMPS	VOLTAGE			
20A	125 VAC			
10A	250 VAC			
12A	125V 3/4 H.P.			
10A	277V 3/4 H.P.			
21A 14V DC				
APPROVALS				
UL, CUL, RoHS compliant, IP66				



www.sigmaswitches.com

PART NUMBER DESIGNATION

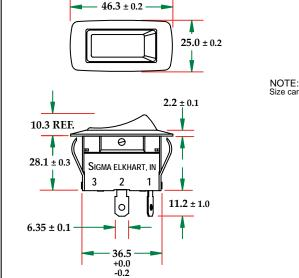
260	Κ	-						
Series	1		2	3	3	4	4	5
	Circuit		Button	Frame	Button	Lens 1	Lens 2	Light
			Туре	Color	Color	Color	Color	Voltage

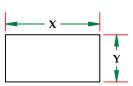
Example: 260K-4BRWN12

A 260 Series DPST on/mom-off switch with button type #4 (one illuminated window). The frame color will be black with a red button. The first lens color will be white and there is no second, so the color is none. The lighting voltage for this switch would be 12VDC.

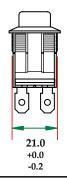
1. CIRCUIT CODES	2. BUTTON TYPES			3. FRAME/BUTTON		
B = SPST on/off				COLORS		
C = SPDT on/on			No Lens	B = Black		
D = SPDT on/off/on				W = White		
E = DPDT on/on				R = Red		
F = SPDT mom-on/off/mom-on						
G = SPST mom-on/off	1 (\frown	One Lens	4. LENS COLORS		
H = DPST on/off	4			A = Amber	R = Red	
I = DPST mom-on/off				G = Green	W = White	
J = DPDT mom-on/on				U = Blue	N = None	
K = DPST on/mom-off		رك				
L = SPST on/mom-off		\leq	Two Lenses	5. LIGH	T VOLTAGE	
N = SPDT mom-on/off/on				12 = 12VDC		
P = DPDT on/off/on	5	Tw		28 = 28VDC		
Q = SPDT mom-on/on		Le		125 = 125VAC		
R = DPDT on/off/mom-on				250 = 250VAC		
S = DPDT mom-on/off/mom-on	\bigcirc			N = Non-Illuminated		

260 SERIES (260K-1BBNNN Shown for reference purposes)





NOTE: CUTOUT SIZE for REFERENCE ONLY! Size can vary depending on thickness of material used.



OUR COMMITMENT TO YOU

We are constantly adding to and improving our selection of Rocker , Toggle, Push Button and other types of switches. If you don't find it here, or on the pages of our website, feel free to contact us for the most current information . If you need a specially designed custom switch, we can discuss your custom design requirements as well. We look forward to helping you with your next switch purchase.